International Journal of Research in Advent Technology, Vol.6, No.11, November 2018 E-ISSN: 2321-9637 Available online at www.ijrat.org

# Intend Of Progress the Reactive Power Reimbursement by Using Tap Inoculation DSTATCOM in Transformer Winding

Dr. CHANDRASHEKHAR REDDY S, G SARITHA, N RAMYA Professor, Assistant Professor, M.Tech Student, Department of EEE CJIT, Yeshwanthapur, Warangal, T.S, India

**Abstract:** This paper clarifies a boosted transformer winding tap shot flow dealt with simultaneous compensator for medium-voltage receptive power settlement. The dove multilevel converter -based DSTATCOM is connected to the special-designed winding taps on the major windings of the transformer as opposed to the conventional aspect of common integrating (PCC). The voltage stress for DSTATCOM to manage is reduced. The winding tap shot method might make full usage the added capacity of the transformer and get a functional web link voltage for DSTATCOM. The settlement tool as well as winding existing blood circulation after currents fired is analyzed by pharos formats under regular state. A nonlinear passivity-based control (PBC) formula is created for interior technicality existing control along with a three-layer voltage supporting control strategy is connected to support the dc capacitor voltage.

Keywords: DSTATCOM, PCC, PBC, Tap winding, non linear load, linear load, dc capacitor voltage.

### **1. INTRODUCTION**

The feasible capacity of type-I along with type-II can reach significant volt-ampere. As a result, they suitable for main receptive power repayment in device voltage (MV) or high voltage (HV) systems. Nonetheless, the incorporating transformer in type-I stand for nearly forty percent of the total weight as well as its losses can be practically half of the failings [5], that make it a lot less preferable compared with transformer-less structure of type-II. Type-III is favored in customer-side and its typical web link voltage is minimized, which limits its negotiation capacity (kilo volt-ampere). Hence, it is simply perfect for decentralized settlement. With the development of power changes over technology, the transformer-less DSTATCOM of type-II seems an enhancing variety of noticeable. A variety of dove multilevel converter (CMC)- based transformer-less DSTATCOM locations have in fact been recommended in the compositions [5] - [8] However, a concession between the dived issue in addition to the sizing of a CMC element ought to be made as a result of the high A/C line voltage. If the HV protected portal bipolar transistors (IGBTs, 3300V, 4500V, 6500V) are chosen, the dived issue will definitely be decreased and the attainable capacity can be increased. In strategy, the HV IGBTs are not so affordable. They are not frequently used on the industries. Nevertheless, if we choose among one of the most budget friendly LV IGBTs, the dived issue, system ins and out in addition to unreliability will absolutely improve. One suggests to decrease the range of H-bridges is to decrease the web link element voltage of voltage source converter (VSC) indirectly. The principle is that VSC is connected in collection with the simple power filter (PPF) rather than the variables of regular web link (PCC).

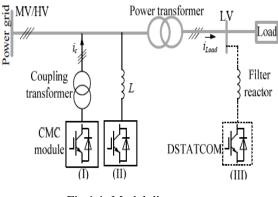


Fig.1.1. Model diagram.

#### 2. RELATED STUDY

The DSTATCOM has a specific much like the synchronized condenser, nevertheless as an electronic

# International Journal of Research in Advent Technology, Vol.6, No.11, November 2018 E-ISSN: 2321-9637 Available online at www.ijrat.org

device it has no inertia along with transcends to the simultaneous condenser in many methods, such as far better attributes, a minimized economic investment rate along with decreased operating as well as maintenance rates. A DSTATCOM is creating with Thrusters with turn-off ability like GTO or today IGCT or with progressively even more IGBTs. The repaired line between today restraints has a certain pitch developing the control specific for the voltage. The advantage of a DSTATCOM is that the receptive power setup is independent from the genuine voltage on the web link element. This can be seen in the design for the optimal currents being independent of the voltage unlike the SVC. This suggests, that additionally throughout a lot of major back-ups, the DSTATCOM keeps its total ability. In the distributed power area making use of Voltage Source Converters for grid association dominates technique today. The complying with activity in DSTATCOM development is the blend with power storage space rooms on the DC-side. The performance for power excellent quality in addition to well balanced network treatment can be improved a great deal much more with the mix of energized in addition to receptive power.

#### **3. PROPOSED SYSTEM:**

This circuit configuration of the recommended WTI-DSTATCOM. There are 3 winding taps (categorized as Ai, Bi and Ci) on the primary windings of the Dyn11 web link blood circulation transformer. USA, B, C and iSA, B, C are the three-phase voltage in addition to existing of the system. ula, b, c as well as ila, b, c are the three-phase voltage and present of the great deals. uTA, uTB, as well as uTC are the threephase voltage of the winding taps (web link aspect voltage). uA, uB and uC are the three-phase voltage of DSTATCOM. iTA, iTB, and iTC are the threephase shot current. L1 is the inductor at the converter side, as well as L2 is the inductor at the grid side. Cf is the filter capacitor. Rd is the damping resistance, which is utilized in collection with Cf to provide simple damping. The blood circulation transformer is expected to run more than twenty years. In the first number of years, the common bunches percentage of the transformer is fairly lowered as well as the receptive power demand is not so huge. The winding taps near the center can be liked to achieve ideal voltage stress and anxiety decline. With the growth of the receptive power demand, the alternative of winding taps comes close to the vertex. When  $\alpha=0$ , DSTATCOM is connected to the system right, such the standard transformer-less DSTATCOM. Although the placed voltage of DSTATCOM increases as the taps transferring from the center to the vertex, the CMC-based DSTATCOM might be expanded easily inning conformity with the voltage needs. In fact, the rated capacity of the transformer is usually a lot above the genuine whole lots as an outcome of various variables, such as thinking of the whole lots growth in the future; inaccurate long lasting bunches predicting, whole lots difference between elevation and valley lots, and more.

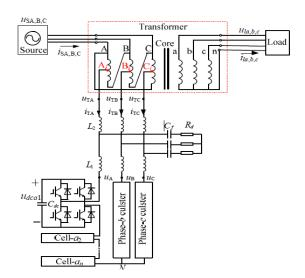


Fig.3.1. simulation model circuit.

#### **4. SIMULATION RESULTS:**

The load changes from inductive to capacitive at t=0.2s. The waveforms under this condition is shown in Fig. 14. The supply current is always in phase with the supply voltage. The injected current changes form lagging phase to leading phase. The winding currents of the two segments changes along with the injected current.

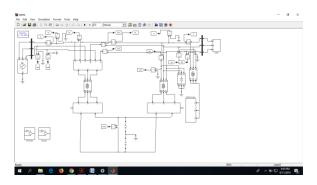


Fig.4.1. Simulation circuit.

# International Journal of Research in Advent Technology, Vol.6, No.11, November 2018 E-ISSN: 2321-9637

Available online at www.ijrat.org

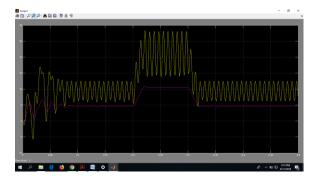


Fig.4.2. Tap injection voltage.

The current generated by the APF is increased from 10A to 15A to simulate the step increase of reactive load. Fig. Shows the transient waveforms of the WTI-DSTATCOM in this case. When the load variation happens, the injected current changes along with it. The dynamic response is less than one cycle during the sudden variation.



Fig.4.3. Voltage and current across the grid.

### **5. CONCLUSION**

DSTATCOM is affixed to the taps on the major windings of the transformer to obtain eliminate the sustaining incorporating transformer. This web link kind might increase the capacity application of transformer and get a concession between the voltage positions in addition to existing positions of DSTATCOM. The winding existing blood circulation is furthermore examined by pharos design. An altered nonlinear passivity-based control is furthermore supplied to control the DSTATCOM. The functionality in addition to efficiency of the suggested WTI-DSTATCOM system has really been confirmed by both simulations in addition to lab version experiment results, where it might achieve a fantastic receptive power settlement effectiveness and quick lively response. The capacity use the transformer is increased. Because of this, it is an inexpensive choice for device voltage receptive power negotiation.

## REFERENCES

- O. P. Mahela in addition to A. G. Shaik, "A review of flow dealt with compensator," Renewable as well as Sustainable Energy Reviews, vol. 50, pp. 531-546, 2015.
- [2] S. R. A. G. Farhad Shahnia. Taken care of compensators (STATCOMS) in power systems, Springer, 2015.
- [3] B. Gultekin along with M. Ermis. "Cascaded multilevel converter-based transmission STATCOM: system design method along with development of a 12 kV ± 12 MVAr power stage," IEEE Transactions on Power Electronics, vol. 28, no. 11, pp. 4930-4950, Nov. 2013.
- [4] C. O. Gercek along with M. Ermis. "Elimination of integrating transformer core saturation in dived multilevel converter-based T-STATCOM systems," IEEE Transactions on Power Electronics, vol. 29, no. 12, pp. 6796-6809, Dec. 2014.
- [5] K. Sano and M. Takasaki. "A transformer a lot less D-STATCOM accordinged to a multivoltage falls converter requiring no dc sources," IEEE Transactions on Power Electronics, vol. 27, no. 6, pp. 2783-2795, Jun. 2012.
- [6] L. Maharjan, S. Inoue as well as H. Akagi. "A transformerless power storage area system accordinged to a falls multilevel PWM converter with celeb arrangement," IEEE Transactions on Industry Applications, vol. 44, no. 5, pp. 1621-1630, Sep.-Oct. 2008.
- [7] H. P. Mohammadi in addition to M. T. Bina. "A transformerless medium-voltage STATCOM location accordinged to substantial modular multilevel converters," IEEE Transactions on Power Electronics, vol. 26, no. 5, pp. 1534-1545, May 2011.